

1A, 50V - 1000V High Efficient Surface Mount Rectifiers

FEATURES

- Glass passivated chip junction
- Ideal for automated placement
- Low forward voltage drop
- Fast switching for high efficiency
- Compliant to RoHS Directive 2011/65/EU and in accordance to WEEE 2002/96/EC
- Halogen-free according to IEC 61249-2-21 definition



DO-214AC (SMA)





MECHANICAL DATA

Case: DO-214AC (SMA)

Molding compound, UL flammability classification rating 94V-0

Moisture sensitivity level: level 1, per J-STD-020 Part no. with suffix "H" means AEC-Q101 qualified

Packing code with suffix "G" means green compound (halogen-free) **Terminal:** Matte tin plated leads, solderable per JESD22-B102

Meet JESD 201 class 2 whisker test **Polarity:** Indicated by cathode band **Weight:** 0.06 g (approximately)

	CVMDOL	HS	HS	HS	HS	HS	HS	HS	HS	UNIT
PARAMETER	SYMBOL	1A	1B	1D	1F	1G	1J	1K	1M	
Maximum repetitive peak reverse voltage	V_{RRM}	50	100	200	300	400	600	800	1000	V
Maximum RMS voltage	V_{RMS}	35	70	140	210	280	420	560	700	V
Maximum DC blocking voltage	V_{DC}	50	100	200	300	400	600	800	1000	V
Maximum average forward rectified current	I _{F(AV)}	1					Α			
Peak forward surge current, 8.3 ms single half sine-wave superimposed on rated load	I _{FSM}	30				А				
Maximum instantaneous forward voltage (Note 1) @ 1 A	V _F		1	.0		1.3		1.7		V
T_J =25°C Maximum reverse current @ rated V_R T_J =100°C T_J =125°C	I _R				5	5 60 50				μA
Maximum reverse recovery time (Note 2)	t _{rr}	50 75				ns				
Typical junction capacitance (Note 3)	CJ	20 15			pF					
Typical thermal resistance	$R_{\theta JA}$	70					°C/W			
Operating junction temperature range	TJ	- 55 to +150				°C				
Storage temperature range	T _{STG}	- 55 to +150				°C				

Note 1: Pulse test with PW=300µs, 1% duty cycle

Note 2: Reverse Recovery Test Conditions: I_F =0.5A, I_R =1.0A, I_{RR} =0.25A

Note 3: Measured at 1 MHz and Applied Reverse Voltage of 4.0V D.C.



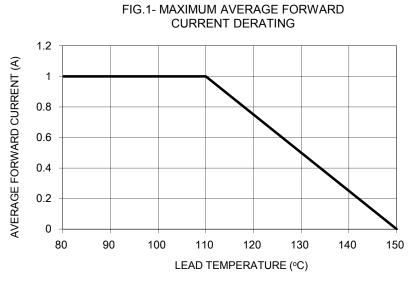
ORDERING INFORMATION					
PART NO.	PART NO.	PACKING CODE	PACKING CODE	PACKAGE	PACKING
	SUFFIX		SUFFIX		
		R3		SMA	1,800 / 7" Plastic reel
		R2		SMA	7,500 / 13" Paper reel
		M2	G	SMA	7,500 / 13" Plastic reel
HS1x	Н	F3		Folded SMA	1,800 / 7" Plastic reel
(Note 1)	11	F2		Folded SMA	7,500 / 13" Paper reel
		F4		Folded SMA	7,500 / 13" Plastic reel
		E3		Clip SMA	1,800 / 7" Plastic reel
		E2		Clip SMA	7,500 / 13" Plastic reel

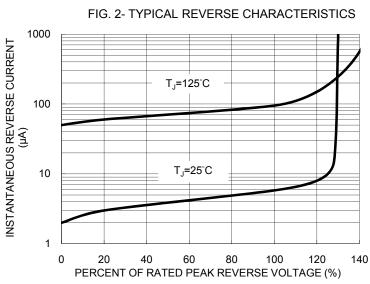
Note 1: "x" defines voltage from 50V (HS1A) to 1000V (HS1M)

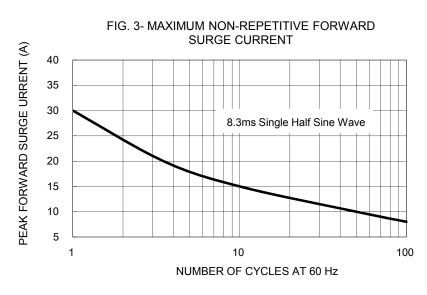
EXAMPLE					
PREFERRED PART NO.	PART NO.	PART NO. SUFFIX	PACKING CODE	PACKING CODE SUFFIX	DESCRIPTION
HS1MHR3G	HS1M	Н	R3	G	AEC-Q101 qualified Green compound

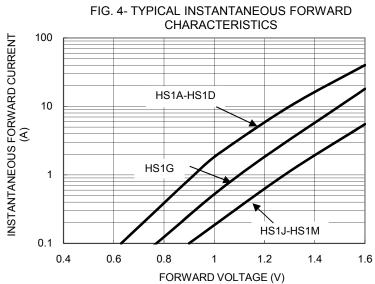
RATINGS AND CHARACTERISTICS CURVES

(T_A=25°C unless otherwise noted)











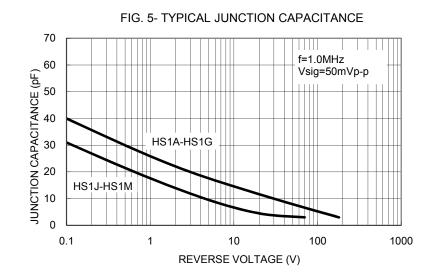
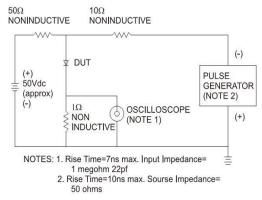
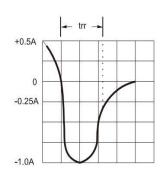
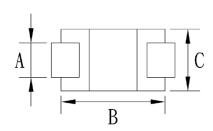


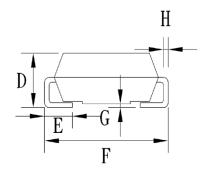
FIG.6- REVERSE RECOVERY TIME CHARACTERISTIC AND TEST CIRCUIT DIAGRAM





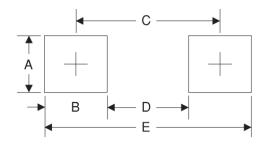
PACKAGE OUTLINE DIMENSIONS DO-214AC (SMA)





DIM.	Unit	(mm)	Unit (inch)		
DIIVI.	Min Max		Min	Max	
Α	1.27	1.58	0.050	0.062	
В	4.06	4.60	0.160	0.181	
С	2.29	2.83	0.090	0.111	
D	1.99	2.50	0.078	0.098	
Е	0.90	1.41	0.035	0.056	
F	4.95	5.33	0.195	0.210	
G	0.10	0.20	0.004	0.008	
Н	0.15	0.31	0.006	0.012	

SUGGESTED PAD LAYOUT



F =

Symbol	Unit (mm)	Unit (inch)
Α	1.68	0.066
В	1.52	0.060
С	3.93	0.155
D	2.41	0.095
E	5.45	0.215

MARKING DIAGRAM



P/N = Specific Device Code
G = Green Compound
YW = Date Code

Factory Code

Document Number: DS_D1410042



Notice

Specifications of the products displayed herein are subject to change without notice. TSC or anyone on its behalf, assumes no responsibility or liability for any errors or inaccuracies.

Information contained herein is intended to provide a product description only. No license, express or implied, to any intellectual property rights is granted by this document. Except as provided in TSC's terms and conditions of sale for such products, TSC assumes no liability whatsoever, and disclaims any express or implied warranty, relating to sale and/or use of TSC products including liability or warranties relating to fitness for a particular purpose, merchantability, or infringement of any patent, copyright, or other intellectual property right.

The products shown herein are not designed for use in medical, life-saving, or life-sustaining applications. Customers using or selling these products for use in such applications do so at their own risk and agree to fully indemnify TSC for any damages resulting from such improper use or sale.

Document Number: DS_D1410042 Version: K15