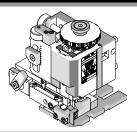


Application Tooling Specification Sheet



Order No. 63904-1600

FEATURES

FineAdjust Applicator

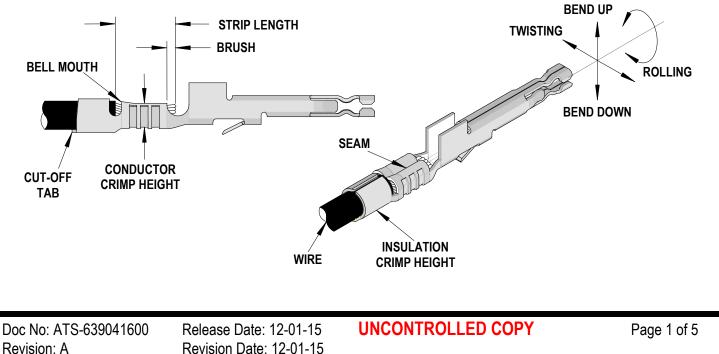
- Directly adapts to most automatic wire processing machines
- Quick punch removal with the push of a button for fast and easy tooling change
- Applicator designed to industry standard mounting and shut height 135.80mm (5.346")
- Quick set-up time; plus the crimp height, track and feed adjustments can be set without removing the applicator from the press
- Fine adjustment allows users to achieve target with little effort by adjusting in increments of .015mm (.0006") for conductor crimp height and .063mm (.0025") for insulation height
- Independent adjustment rings allow users to quickly adjust the conductor or insulation crimp height without affecting each other
- Applicator is equipped with a specialized track that accommodates the Ultra Fit terminal's carrier strip. See notes on page 5 of this document for more information.

SCOPE

Products: ULTRA-FIT Crimp Terminals, 16-18 AWG (UL1061) wires.

Terminal Series No.	Terminal Order No.		Wire Size			Insulation UL1061 Wire is	Strip Length		
Series NO.			AWG	mm²	Туре	mm	ln.	mm	ln.
172253	172253-3011 1722	53-3012	16-18		UL1061	1.68-2.00	.066078	2 50 4 00	.138158
172253	172253-3023	I.	10-10		UL 1001	1.00-2.00	.000076	5.50-4.00	.130130
Note: Oiler (Order No. 63801-7240) is required to crimp these terminals. See Fine Adjust Manual (Order no. 63800-4900).									

DEFINITION OF TERMS



CRIMP SPECIFICATION

Terminal Series No	Bell r	nouth	Cut-off Tak	o Maximum	Conductor Brush	
Terminal Series No	mm	In.	mm	In.	mm	In.
172253	0.30-0.80	.012031	0.20	.008	0.00-1.00	.000039

	Bond up E	and down	Twist Roll		Punch Width (Ref)				Seam
Terminal Series No.	Bend up Bend down		I WISL ROII		Conductor		Insulation		
	Degree (Max)		Degree (Max)		mm	In	mm	In	Seam shall not be open
172253	3	3	3	5	2.00	.079	2.40	.094	and no wire allowed out of the crimping area

After crimping, the conductor profile should measure the following.

	Wire Size			Cond	Pull Force Minimum			
Terminal Series No.			Crimp Height		Crimp Wi	dth (Max)	Full Force Minimum	
	AWG	mm ²	mm	In.	mm	ln.	Ν	Lb.
172253	16		1.28-1.18	.050046	2.00-2.12	.079081	68.4	15.0
172205	18		1.05-0.95	.041037	2.00-2.12	.079081	68.4	15.0

	Miro	Ci=0	Insulation					
Terminal Series No.	Wire Size		Crimp Hei	ight (Max)	Crimp Width (Max)			
	AWG	mm ²	mm	In.	mm	ln.		
172253	16		2.40	.094	2.55	.100		
172255	18		2.10	.083	2.55	.100		

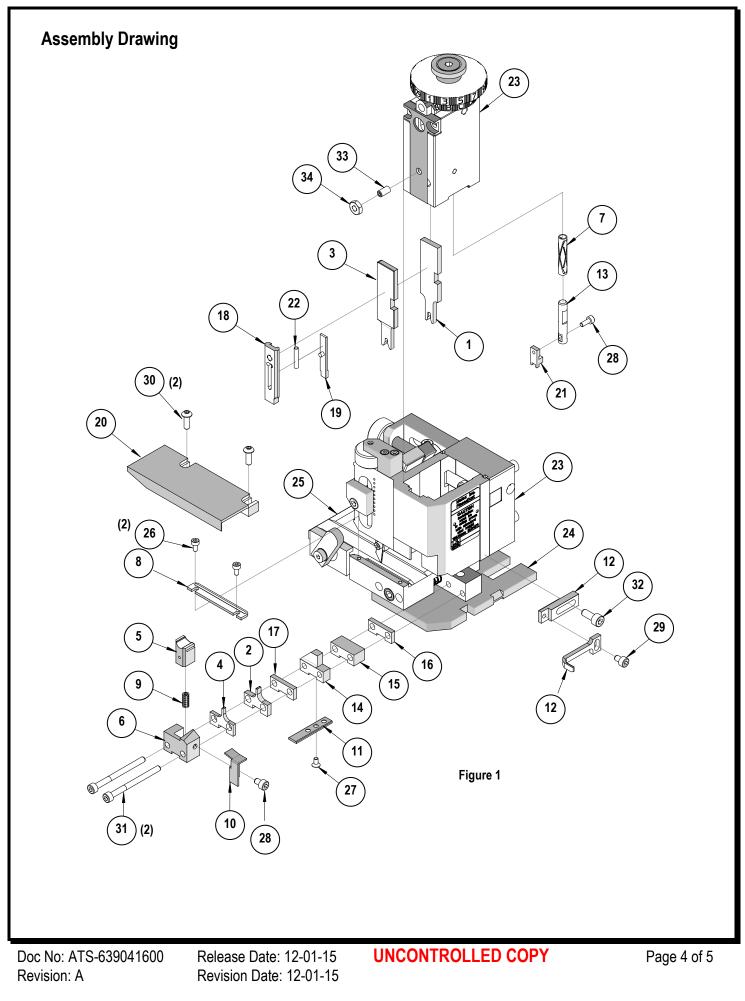
Tool Qualification Notes:

- 1. Pull Force should be measured with no influence from the insulation crimp.
- 2. The above specifications are guidelines to an optimum crimp.

PARTS LIST

FineAdjust Applicator 63904-1600								
ltem	Order No	Engineering No.	Description	Quantity				
		Perish	hable Tooling	F				
	63903-1670	63903-1670	Tool Kit (All "Y" Items)	REF				
1	63457-2002	63457-2002	Conductor Punch	1 Y				
2	63455-2001	63455-2001	Conductor Anvil	1 Y				
3	63454-2404	63454-2404	Insulation Punch	1 Y				
4	63445-2411	63445-2411	Insulation Anvil	1 Y				
5	63443-0052	63443-0052	Front Cut-Off Plunger	1 Y				
6	63443-0051	63443-0051	Front Plunger Retainer	1 Y				
		Other	Components					
7	11-17-0022	1739-21	Hold Down Spring	1				
8	11-18-4083	60707-8	Feed Guide	1				
9	11-24-1067	4996-4	Cut-Off Plunger Spring	1				
10	63443-0009	63443-0009	Front Scrap Chute	1				
11	63443-0024	63443-0024	Кеу	1				
12	63443-0090	63443-0090	Wire Stop	1				
13	63443-0093	63443-0093	Shank	1				
14	63443-1721	63443-1721	Height Spacer (19.10mm)	1				
15	63443-2211	63443-2211	Spacer (11.0mm)	1				
16	63443-2309	63443-2309	Spacer (3.45mm)	1				
17	63443-2310	63443-2310	Spacer (3.50mm)	1				
18	63443-2801	63443-2801	Front Plunger Striker	1				
19	63443-2911	63443-2911	Striker Plunger	1				
20	63443-6115	63443-6115	Rear Cover	1				
21	63443-7125	63443-7125	Terminal Hold Down	1				
22	63600-0021	63600-0021	Striker Plunger Spring	1				
			Frame					
23	63800-4901	63800-4901	Тор	1				
24	63801-3281	63801-3281	Base	1				
25	63801-4750	63801-4750	Track	1				
		Н	lardware					
26	N/A	N/A	M3 by 6 Long SHCS	2**				
27	N/A	N/A	M3 by 6 Long FHCS	1**				
28	N/A	N/A	M3 by 8 Long SHCS	1**				
29	N/A	N/A	M4 by 6 Long SHCS	2**				
30	N/A	N/A	M4 by 12 Long BHCS	2**				
31	N/A	N/A	M4 by 50 Long SHCS	2**				
32	N/A	N/A	M5 by 12 Lg SHCS	1**				
33	N/A	N/A	#10-32 by 3/8"Long Flat Point SSS	1**				
34	N/A	N/A	#10-32 Hex Jam Nut	1**				
**	* Available from	n an industrial supply	y company such as MSC (1-800-645-	7270).				

Doc No: ATS-639041600 Revision: A Release Date: 12-01-15 Revision Date: 12-01-15 **UNCONTROLLED COPY**



NOTES

- 1. Molex recommends an extra perishable tooling kit be maintained at your facility.
- 2. Verify tooling alignment by manually cycling the press and Applicator before crimping under power. Check that all screws are tight.
- 3. Slugs, Terminals, Dirt and Oil should be kept clear of work area.
- 4. Wear safety glasses at all times.
- 5. For recommended maintenance refer to the FineAdjust Manual.
- 6. The Ultra Fit terminal has a special "stand-off" feature located on the carrier strip. This feature is designed to help reduce damage to the terminals, as the terminal reel is being handled. In the event of severe mishandling of the terminal reel, a portion of the stand-off features may become bent, and not allow the terminals to feed thru the applicator track. This portion of terminals should be cut free from the terminal reel, and discarded.
- 7. This applicator is not equipped with a carrier strip scrap cutter, due to the irregular shape of the stand-off feature.

CAUTION: This applicator should only be used in a press with a shut height of 135.8mm (5.346"). Tooling damage could result at a lower setting.

CAUTION: To prevent injury never operate this Applicator without the guards supplied with the press or wireprocessing machine in place. Reference the press or wire processing manufacturer's instruction manual.

CAUTION: Molex crimp specifications are valid only when used with Molex terminals, applicators and tooling.

Visit our Web site at http://www.molex.com

Release Date: 12-01-15 Revision Date: 12-01-15 **UNCONTROLLED COPY**