SURFACE MOUNT SILICON SCHOTTKY DIODE



SOD-882L CASE

APPLICATIONS:

- DC-DC Converters
- Voltage clamping
- Protection circuits
- Battery powered devices including cell phones, digital cameras, pagers, PDAs, laptop computers, etc.

MAXIMUM RATINGS: (T _A =25°C)
Peak Repetitive Reverse Voltage
Average Forward Current
Peak Forward Surge Current, tp=8.3ms
Power Dissipation
Operating and Storage Junction Temperature
Thermal Resistance



www.centralsemi.com

DESCRIPTION:

The CENTRAL SEMICONDUCTOR CFSH2-3L is a high quality Schottky Diode designed for applications where ultra small size and operational efficiency are prime requirements. Packaged in an SOD-882L package, this component provides performance characteristics suitable for the most demanding size constrained applications.

MARKING CODE: T

FEATURES:

- V_R=30V
- I_O=200mA
- Very low forward voltage drop (V_F=0.42V TYP @ 200mA)
- Reverse current (4.0µA TYP @ 10V)
- Small, 1mm x 0.6mm x 0.4mm, ultra low profile, leadless surface mount package.

SYMBOL		UNITS
V_{RRM}	30	V
IO	200	mA
I _{FSM}	3.0	Α
P_{D}	100	mW
T _J , T _{stg}	-65 to +150	°C
ΘιΔ	1,250	°C/W

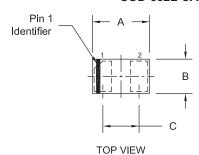
ELECTRICAL CHARACTERISTICS: (T_A=25°C unless otherwise noted)

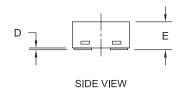
SYMBOL	TEST CONDITIONS	MIN	TYP	MAX	UNITS
I_R	V _R =10V		4.0	10	μΑ
I_R	V _R =30V		10	50	μΑ
BV_R	I _R =500μA	30			V
V_{F}	I _F =0.1mA		0.115	0.19	V
V_{F}	I _F =1.0mA		0.175	0.25	V
V_{F}	I _F =10mA		0.24	0.30	V
VF	I _F =100mA		0.35	0.40	V
V_{F}	I _F =200mA		0.42	0.48	V
C_J	V _R =4.0V, f=1.0MHz		11	25	pF

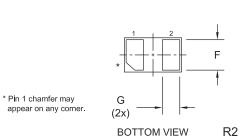
SURFACE MOUNT SILICON **SCHOTTKY DIODE**



SOD-882L CASE - MECHANICAL OUTLINE







INCHES		MILLIM	ETERS	
MIN	MAX	MIN	MAX	
0.037	0.041	0.95	1.05	
0.022	0.026	0.55	0.65	
0.026		0.65		
0.000	0.002	0.00	0.05	
0.012	0.016	0.30	0.40	
0.018	0.022	0.45	0.55	
0.008	0.012	0.20	0.30	
	MIN 0.037 0.022 0.000 0.012 0.018	MIN MAX 0.037 0.041 0.022 0.026 0.006 0.000 0.002 0.012 0.016 0.018 0.022	MIN MAX MIN 0.037 0.041 0.95 0.022 0.026 0.55 0.006 0.002 0.00 0.012 0.016 0.30 0.018 0.022 0.45	

SOD-882L (REV:R2)

LEAD CODE:

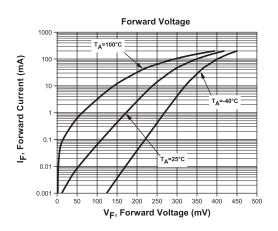
- 1) Cathode 2) Anode

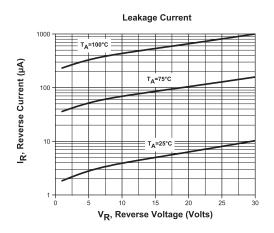
MARKING CODE: T

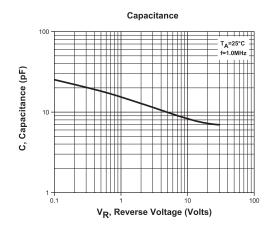
SURFACE MOUNT SILICON SCHOTTKY DIODE

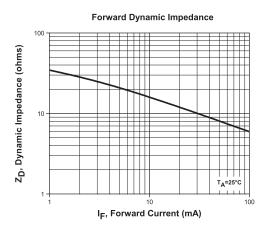


TYPICAL ELECTRICAL CHARACTERISTICS







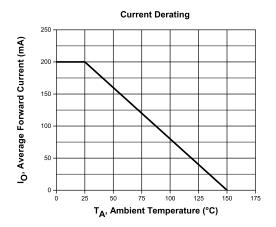


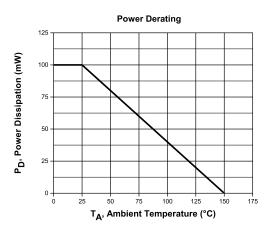
R6 (28-September 2015)

SURFACE MOUNT SILICON SCHOTTKY DIODE



TYPICAL ELECTRICAL CHARACTERISTICS





OUTSTANDING SUPPORT AND SUPERIOR SERVICES



PRODUCT SUPPORT

Central's operations team provides the highest level of support to insure product is delivered on-time.

- Supply management (Customer portals)
- · Inventory bonding
- · Consolidated shipping options

- · Custom bar coding for shipments
- · Custom product packing

DESIGNER SUPPORT/SERVICES

Central's applications engineering team is ready to discuss your design challenges. Just ask.

- Free guick ship samples (2nd day air)
- Online technical data and parametric search
- SPICE models
- · Custom electrical curves
- · Environmental regulation compliance
- · Customer specific screening
- · Up-screening capabilities

- Special wafer diffusions
- PbSn plating options
- Package details
- Application notes
- · Application and design sample kits
- Custom product and package development

REQUESTING PRODUCT PLATING

- 1. If requesting Tin/Lead plated devices, add the suffix "TIN/LEAD" to the part number when ordering (example: 2N2222A TIN/LEAD).
- 2. If requesting Lead (Pb) Free plated devices, add the suffix "PBFREE" to the part number when ordering (example: 2N2222A PBFREE).

CONTACT US

Corporate Headquarters & Customer Support Team

Central Semiconductor Corp. 145 Adams Avenue Hauppauge, NY 11788 USA

Main Tel: (631) 435-1110 Main Fax: (631) 435-1824

Support Team Fax: (631) 435-3388

www.centralsemi.com

Worldwide Field Representatives: www.centralsemi.com/wwreps

Worldwide Distributors:

www.centralsemi.com/wwdistributors

For the latest version of Central Semiconductor's **LIMITATIONS AND DAMAGES DISCLAIMER**, which is part of Central's Standard Terms and Conditions of sale, visit: www.centralsemi.com/terms

www.centralsemi.com (001)