


12CWQ15FN

Technical Data Data Sheet N0661, Rev. A



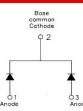
12CWQ15FN SCHOTTKY RECTIFIER



Features

- Small foot print, surface mountable
- Low forward voltage drop
- High frequency operation
- Guard ring for enhanced ruggedness and long term reliability
- Green products in compliance with the ROHS directive
- This is a Pb Free Device
- All SMC parts are traceable to the wafer lot
- Additional testing can be offered upon request

Circuit Diagram



Applications

- Disk drives
- Switching power supply
- Converters
- Free-Wheeling diodes
- Reverse battery protection
- Battery charging

Maximum Ratings:

Characteristics	Symbol	Condition	Max.	Units
Peak Repetitive Reverse Voltage Working Peak Reverse Voltage DC Blocking Voltage	V _{RRM} V _{RWM} V _R	-	150	V
Average Rectified Forward Current	IF (AV)	50% duty cycle $@T_c = 135^{\circ}C$, rectangular wave form	6(peg leg) 12(peg device)	A
Peak One Cycle Non-Repetitive Surge Current(peg leg)	I _{FSM}	8.3 ms, half Sine pulse	132	A

Electrical Characteristics:

Characteristics	Symbol	Condition	Тур.	Max.	Units
Forward Voltage Drop	V _{F1}	@ 6A, Pulse, T _J = 25 °C	0.81	0.89	V
(per leg) *	V _{F2}	@ 6A, Pulse, T _J = 125 °C	0.64	0.71	V
Reverse Current (per leg) *	I _{R1}	$@V_R = rated V_R, T_J = 25 \circ C$	0.0001	1.0	mA
	I _{R2}	$@V_R = rated V_R, T_J = 125 \circ C$	0.07	4.0	mA
Junction Capacitance (per leg)	Ст	@V _R = 5V, T _C = 25 °C f _{SIG} = 1MHz	130	150	pF
Series Inductance (per leg)	Ls	Measured lead to lead 5 mm from package body	5.0	-	nH
Voltage Rate of Change	dv/dt	-	-	10,000	V/μs

* Pulse width < 300 μs, duty cycle < 2%

- China Germany Korea Singapore United States
 - http://www.smc-diodes.com sales@ smc-diodes.com •



12CWQ15FN

Technical Data Data Sheet N0661, Rev. A

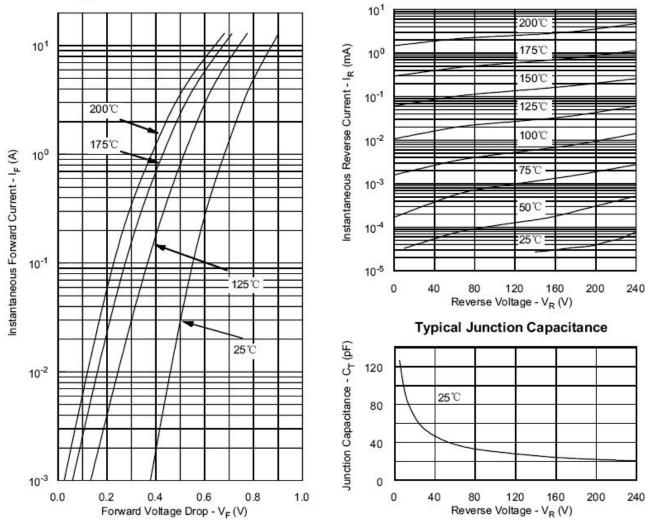


Typical Reverse Characteristics

Thermal-Mechanical Specifications:

Characteristics	Symbol	Condition	Specification	Units
Junction Temperature	TJ	-	-55 to +150	°C
Storage Temperature	T _{stg}	-	-55 to +150	°C
Typical Thermal Resistance Junction to	R _{0JC}		3.0(per leg)	°C/W
Case	RθJC	-	1.5(per device)	C/VV
Approximate Weight	wt	-	0.39	g
Case Style	DPAK			

Ratings and Characteristics Curves



Typical Forward Characteristics

China - Germany - Korea - Singapore - United States http://www.smc-diodes.com - sales@ smc-diodes.com -



12CWQ15FN

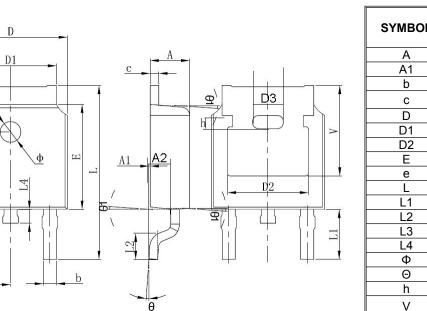
RoHS

Po

Technical Data Data Sheet N0661, Rev. A

L3





SYMBOL	Millimeters		Inches	
STMBOL	Min.	Max.	Min.	Max.
A	2.20	2.40	0.087	0.094
A1	0.00	0.127	0.000	0.005
b	0.66	0.86	0.026	0.034
с	0.46	0.60	0.018	0.024
D	6.50	6.70	0.256	0.264
D1	5.13	5.46	0.202	0.215
D2	4.83 REF.		0.190 REF.	
E	6.00	6.20	0.236	0.244
е	2.186	2.386	0.086	0.094
L	9.70	10.40	0.381	0.409
L1	2.90 REF.		0.144 REF.	
L2	1.40	1.70	0.055	0.067
L3	1.60 REF.		0.063 REF.	
L4	0.60	1.00	0.024	0.039
Φ	1.10	1.30	0.043	0.051
Θ	0°	8°	0°	8°
h	0.00	0.30	0.000	0.012
V	5.35 REF.		0.211 REF.	

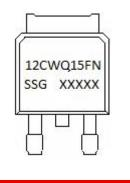
Ordering Information

e

Device	Package	Shipping
12CWQ15FN	DPAK (Pb-Free)	2500pcs / reel

For information on tape and reel specifications, including part orientation and tape sizes, please refer to our tape and reel packaging specification.

Marking Diagram



Where XXXXX is YYWWL

12

Q

15

FN

YΥ

L

ww

SSG

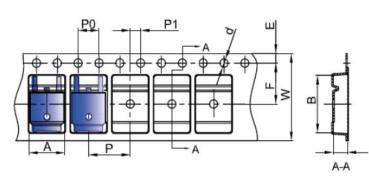
CW

- = Forward Current (12A)
 - = Configuration = Device Type
 - = Reverse Voltage (150V)
 - = Package type = SSG
 - = Year
 - = Week
- = Lot Number

Cautions: Molding resin

Epoxy resin UL:94V-0

Carrier Tape Specification DPAK



SYMBOL	Millimeters			
STNIDOL	Min.	Max.		
А	6.80	7.00		
В	10.40	10.60		
С	2.60	2.80		
d	Φ1.45	Φ1.65		
E	1.65	1.85		
F	7.40	7.60		
P0	3.90	4.10		
Р	7.90	8.10		
P1	1.90	2.10		
W	15.90	16.30		

• China - Germany - Korea - Singapore - United States •

http://www.smc-diodes.com - sales@ smc-diodes.com



Technical Data Data Sheet N0661, Rev. A





DISCLAIMER:

1- The information given herein, including the specifications and dimensions, is subject to change without prior notice to improve product characteristics. Before ordering, purchasers are advised to contact the SMC - Sangdest Microelectronics (Nanjing) Co., Ltd sales department for the latest version of the datasheet(s).

2- In cases where extremely high reliability is required (such as use in nuclear power control, aerospace and aviation, traffic equipment, medical equipment, and safety equipment), safety should be ensured by using semiconductor devices that feature assured safety or by means of users' fail-safe precautions or other arrangement.

3- In no event shall SMC - Sangdest Microelectronics (Nanjing) Co., Ltd be liable for any damages that may result from an accident or any other cause during operation of the user's units according to the datasheet(s). SMC - Sangdest Microelectronics (Nanjing) Co., Ltd assumes no responsibility for any intellectual property claims or any other problems that may result from applications of information, products or circuits described in the datasheets.

⁴- In no event shall SMC - Sangdest Microelectronics (Nanjing) Co., Ltd be liable for any failure in a semiconductor device or any secondary damage resulting from use at a value exceeding the absolute maximum rating.

5- No license is granted by the datasheet(s) under any patents or other rights of any third party or SMC - Sangdest Microelectronics (Nanjing) Co., Ltd.

6- The datasheet(s) may not be reproduced or duplicated, in any form, in whole or part, without the expressed written permission of SMC - Sangdest Microelectronics (Nanjing) Co., Ltd.

7- The products (technologies) described in the datasheet(s) are not to be provided to any party whose purpose in their application will hinder maintenance of international peace and safety nor are they to be applied to that purpose by their direct purchasers or any third party. When exporting these products (technologies), the necessary procedures are to be taken in accordance with related laws and regulations..